Sealed Lead Acid (SLA) Batteries 12V 126AH - M8/F17 Terminal Model: S 4579



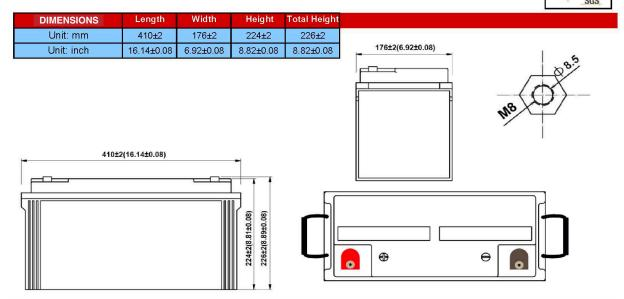


This 12V 126Ah sealed lead acid (SLA) battery is a compact battery for powering 12V equipment. It is commonly used in battery back up systems, alarm and communications systems and UPS units. Fitted with M8 bolt and nut terminals, these batteries are easily user replaced in most equipment they are used in. Cells are fully sealed to prevent any leakage of electrolyte.

Our range of Powerhouse SLA batteries are from a quality supplier and are graded for use in UPS systems. We have found the quality of SLA batteries varies considerably between suppliers and often cheaper units have a shorter life span.

ActivFire Listed (afp3824). Conforms to IEC 60896-21:2004 and IEC 60896-22:2004.

Cell per unit	6	Ambient tem	perature
Nominal Voltage (V)	12	Charge 0°⊖((32°F) to 40°ℂ (104°F)
Nominal Capacity (Ah)	125Ah @ 20hour rate F.V(1.75/Cell)	Discharge -1	15°C(5°F) to 50°C (122°F)
Weight	Approx 38kg	Storage -15	°C(5°F) to 40°C (104°F)
Internal Resistance (1KHz)	5mΩ	Max charge	Current
Max Discharge Current (5s)	1300A (5s)	Cycle use :	Max charge current : 40A
Battery Life :	Stand by :3~5 years		Charge voltage: 14.4V to 15.0V
Terminal Type	M8/F17	Stand by :	Charge voltage: 13.5V to 13.8V
Container Material	ABS(Option: 94-HB & 94V-0 flame	retardant case	e)

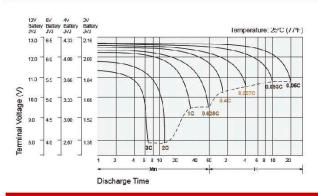


	Constant current discharge characteristics Unit:A/Cell(25°C 77°F)									
F.V/Time	10MIN	15MIN	30MIN	60MIN	2HR	3HR	5HR	8HR	10HR	20HR
1.60V	294.8	224.4	131.6	74.7	46.0	35.2	23.0	15.2	12.85	6.67
1.67V	271.3	209.1	124.4	72.1	44.5	34.2	22.2	14.99	12.75	6.63
1.70V	251.9	196.9	118.3	69.8	43.2	32.6	21.6	14.79	12.44	6.55
1.75V	230.5	184.6	113.2	67.6	41.6	31.8	21.0	14.59	12.34	6.43
1.80V	210.1	169.3	109.1	64.7	40.1	31.3	20.5	14.38	12.24	6.36

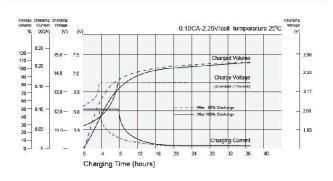
Constant power discharge characteristics Unit:W/cell(25°ℂ77°F)										
F.V/Time	10MIN	15MIN	30MIN	60MIN	2HR	3HR	5HR	8HR	10HR	20HR
1.60V	501.8	392.7	240.7	139.74	87.21	67.22	44.27	29.68	25.30	13.26
1.67V	472.3	373.3	229.5	135.66	84.76	65.48	42.94	29.38	25.09	13.06
1.70V	441.7	352.9	219.3	132.60	82.93	63.14	41.92	29.07	24.58	12.95
1.75V	415.1	335.6	212.2	128.52	79.97	61.51	41.00	28.66	24.17	12.75
1.80V	383.5	311.1	206.0	123.42	77.42	60.59	39.98	28.25	24.07	12.65



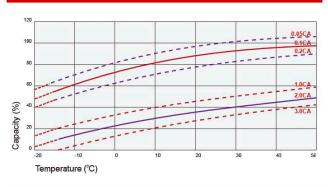
Battery Discharge Characteristics (25°C/77°F)



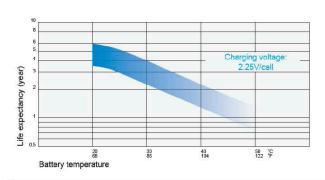
Battery Charge Characteristic for standby use

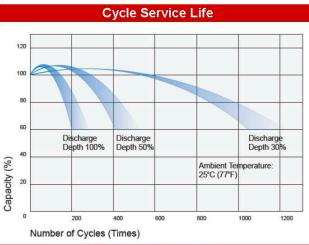


Temperature Effects in Relation to Battery Capacity

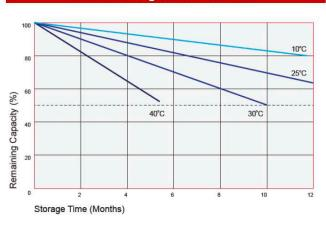


Temperature Effects on Long Term Float Life





Self Discharge Characteristics



Charging Procedures

Application	CI	Max. Charge			
	Temperature	Set Point	Allowable Range	Current	
Cycle Use	25°C(77°F)	2.45	2.40~2.50	0.050	
Standby	25°C(77°F)	2.275	2.25~2.30	0.25C	

Discharge Current VS. Discharge Voltage

Final Discharge Voltage V/cell	1.75	1.70	1.65	1.60	
Discharge	0.00 //1	0.2C<(A)	0.5C<(A)	(4) 1 20	
Current (A)	0.2C>(A)	<0.5C	<1.0C	(A)>1.00	